

2, Rond point Dewoitine 31703 Blagnac Cedex France **FROM: Airport Operations** 

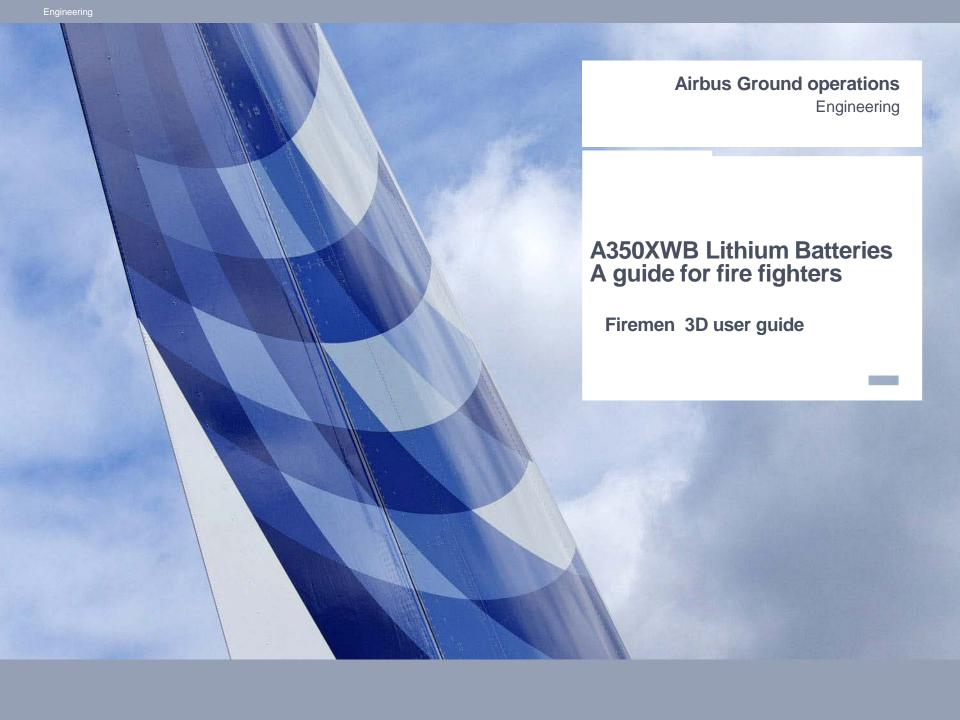
DATE: 18<sup>th</sup> June 2019 REFV00ME1916333 ISSUE: Issue 2.0

Subject: A350 XWB Lithium Batteries - Firemen 3D user guide

#### Objective:

The purpose of this document is allow to the end users to install for example "Cortona" VRML 3D Viewer to read animations. Please refer to user guide below.

For any question, please contact airport operations department airport.compatibility @airbus.com



## Firemen guidelines 3D animations – Viewer installation and useful link

End users need to install for example "Cortona" VRML 3D Viewer to read animations. Please refer to user guide below

If necessary, install VRML 3D Viewer (for example: Cortona)

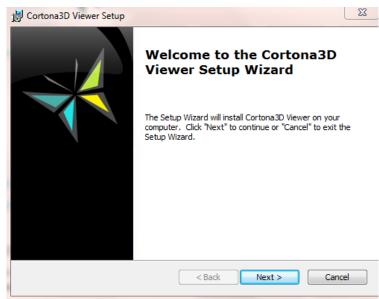
http://www.cortona3d.com/cortona3d-viewerdownload

## Firemen guidelines 3D animations – Viewer installation and useful link

For further assistance on the navigation, open the help document as shown using the link below:

### http://www.cortona3d.com/cortona3d-viewer-download



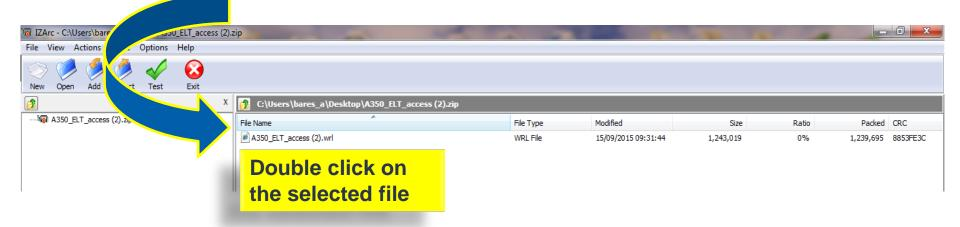


# A350 3D Firemen guidelines data package content

- Download the zip package and unzip it where you want.
- 2 Double click on zip package in the folder "Firemen guidelines".



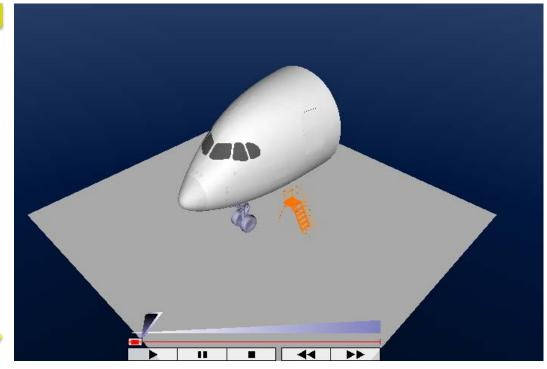
3 Open the folder



# Firemen guidelines 3D animations

Select the scene you want

2 Play the animation



**Click Play to start the animation**